

DIVE MASTER PATRICK MOORE FOR HELPING THESE NEW AND SEASONED DIVERS.



Wichita CPR Training Provided by Amber Waves Diving Company

WICHITAcprTRAINING Center can provide you training in

# **SCUBA SCHOOL** AUGUST 18-20 OPEN WATER PART TWO CLASS. INCLUDES ADVANCED AND SPECIALTY TRAINING AT **BEAVER LAKE**

# **AUGUST 20** FIRST AID TRAINING

AUGUST 25-27 OPEN WATER PART ONE **AUGUST 26** DISCOVER SCUBA, SCUBA REVIEW

COURSE, OR JUST COME AND PLAY **AUGUST 27** FIRST AID TRAINING

**SEPT 1-3 OPEN WATER PART TWO CLASS. INCLUDES** ADVANCED AND SPECIALTY TRAINING AT

**BEAVER LAKE** 

SEPT 3 FIRST AID TRAINING

COURSE, OR JUST COME AND PLAY

DISCOVER SCUBA, SCUBA REVIEW

COURSE, OR JUST COME AND PLAY

DISCOVER SCUBA, SCUBA REVIEW

MAKE EVERY WEEKEND A DIVE WEEKEND

Scuba Certification?

ADVANCED AND SPECIALTY TRAINING AT

**OPEN WATER PART ONE SEPT 8-10** SEPT 9 DISCOVER SCUBA, SCUBA REVIEW

SEPT 10 FIRST AID TRAINING **OPEN WATER PART TWO CLASS. INCLUDES SEPT 15-17** 

**SEPT 17** FIRST AID TRAINING **SEPT 22-24 OPEN WATER PART ONE** 

**BEAVER LAKE** 

FIRST AID TRAINING

**BEAVER LAKE** 

SEPT 29-0CT 1 OPEN WATER PART TWO CLASS. INCLUDES ADVANCED AND SPECIALTY TRAINING AT

SEPT 23

SEPT 24

OCT 7

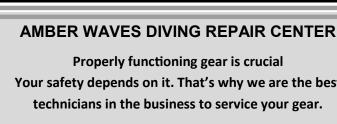
FIRST AID TRAINING OCT 1 OCT 6-8 **OPEN WATER PART ONE COURS** 

COURSE, OR JUST COME AND PLAY OCT 8 FIRST AID TRAINING

Have You Finished Your

TION OR ARE INTERESTED IN YOUR ADVANCED OR ANY SPECIALTY CERTIFICATION "SIGN UP" NOW." CALL OR COME BY TO GET YOUR SPOT(S) RESERVED. 316-775-6688

IF YOU NEED TO FINISH YOUR OPEN WATER CERTIFICA-



Having your own scuba diving equipment is a major factor in

the enjoyment of the sport.

And, one of the first pieces of equipment I would recom-

mend investing in is your scuba

regulator.

Reminder

### Your safety depends on it. That's why we are the best technicians in the business to service your gear. What to expect We are certified technicians that always follow

anything worn or damaged. We want your next dive to be vour best dive! 4 Reasons Why You Need Your **Own Scuba Regulator** 

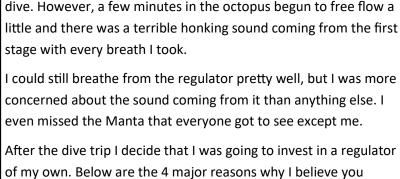
manufacturer guidelines. Conscientious and thorough, we

examine every part of your gear. We're always on the lookout for wear and corrosion, immediately swapping out

#### Sure, you can rent gear from your local dive center or at many dive destinations. But, are you going to put your complete trust in the availability of an under-maintained, over-worked rental regulator for your personal safety and enjoyment of Diving.

I remember when I was just starting out diving. I was on a diving

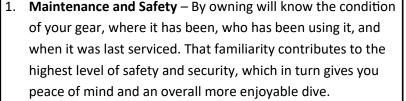
with a rental regulator; it worked fine for the beginning of the



should buy your own regulator.

be diving in.

as well as your safety.



2. **Personalization** – Owing your own regulator give you to opportunity to personalize it to your liking, something that you

simply cannot do with a rental. Also, most rentals are entry

mance that you would expect from a personal reg. You can

buy a scuba regulator with all the features that suits your

3. **Cost** – In the short-term renting a regulator might seem as

the best option cost wise. However, if you are a frequent

diver you will soon find out that the cost of constantly renting

diving style and the conditions and environment that you will

level regulators that often lack all the feature and perfor-

a regulator will turn out more expensive than having your own regulator in the long run. 4. **Availability** – What if you go to your local dive center to rent a regular and their out, then what? When you have our own regulator you don't need to worry about availability, it is yours so it will always be there. Also, there is no need to worry about making reservations to rent a regulator in the

Don't take the chance with a rental or a loaner. Your dive regula-

tor is your lifeline underwater, and is the most important piece of

scuba diving equipment you can buy. The bottom line is that owning your own equipment allows you to maximize your enjoyment

hope that they might not have any.

ditions such as currents or deep, blue water, environments. They know that PADI AOW certified divers have the skills and experience necessary for such sites. There are a total of 5 dives necessary to complete the course. The required 2 Core dives are Deep and Underwater Navigation. You can choose the remaining 3 Adventure Dives. This Deep Dive course is for newly certified divers as well as divers with more experience who wish to expand their knowledge and practical skills. Also, if you don't have enough time to complete the full AOW course, the Adventure Diver rating is awarded after completion after any 3 Adventure

**ANCE BUOYANCY** 

**BUILD SELF CONFIDENCE** 

Don't miss a dive due to a scuba gear is-

ring, regulator problem, wetsuit tear or a broken fin strap, you can learn how to

manage basic scuba equipment adjust-

you with your equipment investment.

sue. Whether it's a blown O-

ments.

tion.

**GETTING AND** 

TAYING NEUTRAL

PADI EQUIPMENT SPCIALTY COURSE...IS IT WORTH IT?

day. In addition, you'll learn interesting background information about

how your gear works, how it's repair and other information that helps

Additionally, if you don't already have your PADI Advanced Certification,

counts toward a specialty needed for your Master Scuba Diver Certifica-

PADI Equipment Specialty - How does it work?

Learn about routine, recommended care and maintenance proce-

How to overcome common problems with equipment and recom-

Gain simple suggestions for comfortable equipment configurations

and an introduction to new gear (may include optional confined

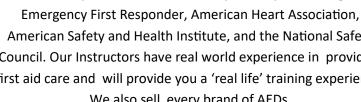
mended professional maintenance procedures (may include a

To enroll in the PADI Equipment Specialty course in Bali, you must be

a PADI Scuba Diver (or qualifying certification from another organiza-

this course counts as one of your dives. More importantly this course

your course today!



# American Safety and Health Institute, and the National Safety Council. Our Instructors have real world experience in providing first aid care and will provide you a 'real life' training experience. We also sell every brand of AEDs.



are deep, clean, and clear. Beaver Lake is optimal for scuba diving because the water is deep and visibility is great making for

River only a few hours drive from Wichita. Beaver Lake waters

# interesting sites. JOIN US TO FINISH YOUR CERTIFICATION!

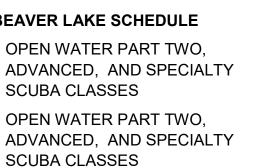






SEPT 29-1

OCT 13-15



EXTEND YOUR

ADVANCED, AND SPECIALTY **SCUBA CLASSES SIGN UP NOW 316-775-6688** 

SEPT 15-17 OPEN WATER PART TWO,

SCUBA CLASSES

SCUBA CLASSES

ADVANCED, AND SPECIALTY

ADVANCED, AND SPECIALTY

OPEN WATER PART TWO,

OPEN WATER PART TWO.



Retailers often rely on the scuba instructor to sell equipment

and it is the instructor who is your first source of information

when selecting the type of equipment that's right for you. Let's

take a look now at what good retailers do in providing you the

It is here a good retailer shows they care about you, the custom-

er. I once had to actually tell a customer that the \$130 mask was

wrong for her and that the \$90 mask was a much better pur-

customer with what you need for enjoyable scuba diving.

chase. Why? Because it FIT! She was convinced that the \$100 mask was of much better quality and therefore should be better for her to have. The customer is always right, not this time. I explained to her that if the mask did not fit she would not enjoy scuba diving and that the less expensive mask would provide her with much more comfort, thus more enjoyable diving. I also explained that a mask may fit her but if she was not comfortable with that mask, to try on another one that provided her with a good fit and comfort. It is fit and comfort (and to some degree price and quality) that

should be the deciding factor in selection of scuba diving equip-

ment. As a customer, always use fit and comfort as your decid-

ing factor in selecting equipment. Quality and price are im-

portant but today it is very easy to tell poor quality from good quality in scuba diving equipment, and the prices are wide rang-

ing for similar quality. You should buy your equipment from a

knowledgeable store dealing in scuba sales, service and instruc-

tion. Sorry but the equipment you buy at some large sports

chain store or a save your money distributor store, will not sur-

vive for very long in the underwater environment and you will

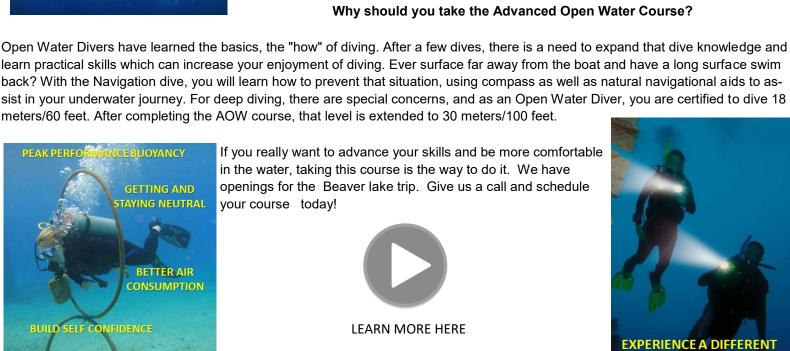
be right back spending money again to replace it, in short these

kind of stores often sell equipment that I wouldn't even trust in

a pool.

AOW or above certification. The reason is that the operators don't want to risk putting OW divers into certain advanced level dive con-

Equipment Specialist RYAN MURPHY PADI **EQUIPMENT SPECIALIST** ADVANCED OPEN WATER COURSE The Advanced Open Water Diver Course (AOW) is the next step in learning advanced skills directly applicable to scuba diving. Frequently, an AOW card is just the ticket to diving at a variety of more sites. For example, we know of several places in the Philippines, Malaysia, Australia, and some wreck sites in Florida who will not let you dive at certain, more advanced sites, unless you have the





KIND OF NIGHT LIFE

#### It only takes one great experience to fall in love with diving, As a PADI Equipment Specialist, you are prepared for the basic scuba equipment maintenance, care and adjustments you'll encounter every

own gear. At first, it might make

tion). No dives are required, so you can take the Equipment Specialist course any time of the year. With the PADI equipment specialty course you will come to our dive center where our Instructor will go through the following with you: Review the theory, principles and operation of scuba diving equip-

dures, and equipment storage

demonstration of repair procedures).

PADI Equipment Specialty - Where will I dive? The PADI Equipment Specialty course is a non-diving specialty course

which means that there are no dives included in the course.

water dive to try new or unfamiliar equipment).

CALL TO RESERVE YOUR SPOT

SCUBAPRO MK19 EVO/G260

IS PERFECT FOR ANY CONDITIONS, ESPECIALLY THOSE WHO DIVE DEEP, IN COLD WATER, OR IN SILTY ENVIRONMENTS. THIS SYS-TEM IS IDEAL FOR HARSH CONDITIONS, MAKING IT A TOP CHOICE FOR TECH DIVERS AND CAVE EXPLORERS. THE COMPACT MK19 EVO IS FULLY SEALED, ENSURING TROUBLE-FREE OPERA-TION IN COLD OR MURKY WATERS. THE G260 IS A HIGHLY IMI-TATED AIR-BALANCED SECOND STAGE WITH METAL COMPO-NENTS AND A LEFT-RIGHT HOSE ATTACHMENT OPTION, MAKING PERFORMER.

\$999.00 RARE IMAGE OF A SHARK

**Buoyancy Compensating Device** – This critical piece of equipment holds and connects all your life-support gear and lets you establish the right amount of buoyancy you need, either under

keep all of your accessories arranged just as you want them and gives you the added comfort that comes with being totally familiar with the equipment you're using.

AQUA 🗫 LUNG

**HELIX PRO REGULATOR** This 2022 Aqualung presents us with the Helix, a mid-priced regulator, which enjoys very good performance, undoubtedly above ex-

The Helix Pro version has two added features:

Aqualung's patented ACD system, technology that protects the first stage from accidental entry of water or dirt even when the

Why buying your own dive gear is a smart investment Buying your own dive gear but when you're new to the sport, you might be hesitant to go out and immediately buy your

sense to rent gear and get a feel for what you like, but when

you know you're committed to a lifetime of diving, one of the

smartest investments you can make is buying your own gear.

Above all, a comfortable dive is a good dive, and when your

less tugging and adjusting to do. When you're ready to start

your list – and why you'll enjoy owning them.

gear is your own, you have a lot less to worry about – and a lot

buying your own kit, these are the items that should be first on

Wetsuit – This close-fitting garment should be comfortable and

just the right size, or you'll be spending some unpleasant hours

under water. Different suits have different buoyancy character-

istics, which can lead to adjusting your ballast weight time and time again to compensate. Simply slipping into a suit all your

own will help you get in the water faster and be better able to

water or at the surface. Having your own BCD enables you to

focus on the task at hand, rather than an ill-fitting garment. **Regulator** – If the idea of using a regulator that's been in the mouths of countless other divers doesn't exactly appeal to you, you're not alone. Buying your own regulator gives you the peace of mind that comes with knowing who's used it, as well as how it's been cleaned and maintained. You also don't have to worry about adjusting the settings every time you dive.

Whether you buy everything at once or gradually collect all the necessary gear, having your own equipment will make diving easier and more enjoyable. If you need advice on any particular item of gear or have specific needs then THEN WE'D LOVE to help you find the right piece of gear for your budget, requirements, and fit.

pectations. It represents the DNA of the Aqualung regulators. It is without Question the best option in terms of value for money currently available.

regulator is not under pressure. And sealed ambient pressure chamber, suitable for cold and/or polluted waters.

**REGULATOR** THE MK19 EVO/G260 REGULATOR

IT EXCELLENT FOR TECH DIVING SETUPS AND A CONSISTENT TOP

STEPPING ON A LEGO